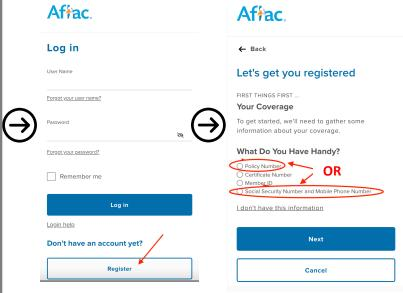
LOGIN/REGISTER

When you enrolled, Aflac sent you an email with a link to Register. If you do not have the email, follow the steps below.

Go to www.aflac.com/myaflac or download Aflac App in Apple Store/Google Play





If you try to Register with SSN & Phone Number, but it does not work, try registering with Policy Nr.

If you need your Policy Number, or have trouble registering, contact your agent or Aflac HQ 800-992-3522



DIRECT DEPOSIT

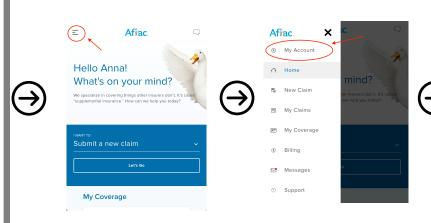
To get your claims paid faster, you can set up Direct Deposit, otherwise Aflac will mail a check to the address on file.

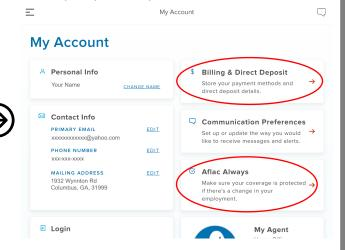
You can check and change your address in "My Account" tab under Contact Info.

AFLAC ALWAYS

Are you retiring or leaving your job for any other reason?

You can keep your Aflac polices (all or choose which) by setting up Aflac Always. Your rates & coverage will stay the same if you choose to continue your plans on your own.





TO CHANGE BENEFICIARY: Go to My Account – My Coverage – Click on Accident plan – Manage Beneficiaries (at bottom) **TO VIEW/ DOWNLOAD YOUR POLICY:** Go to My Account – My Coverage – Click on any plan – Policy Details (at bottom)

